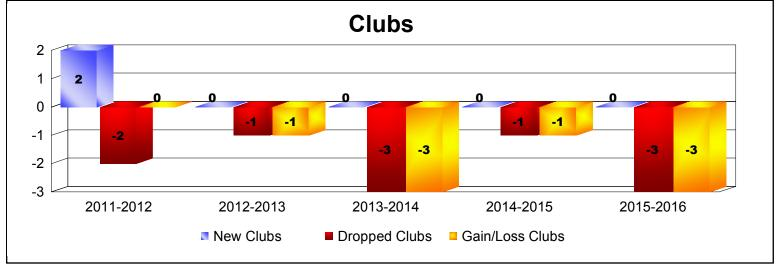
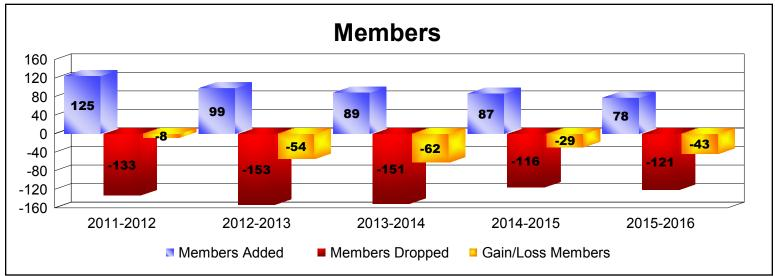
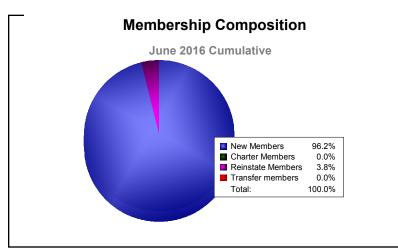
District 3 A

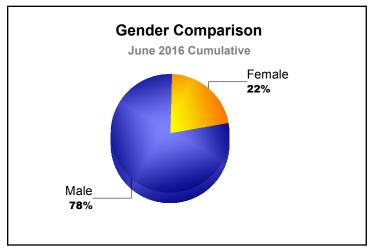
As of June 2016 Cumulative

Year	New Clubs	Dropped Clubs	Gain/ Loss Clubs	New Members	Charter Members	Reinstate Members	Transfer Members	Total Member Added	Total Members Dropped	Gain/ Loss Members
2011-2012	2	-2	0	66	48	8	3	125	-133	-8
2012-2013	0	-1	-1	83	1	15	0	99	-153	-54
2013-2014	0	-3	-3	83	0	4	2	89	-151	-62
2014-2015	0	-1	-1	80	0	5	2	87	-116	-29
2015-2016	0	-3	-3	75	0	3	0	78	-121	-43
Average	0	-2	-2	77	10	7	1	96	-135	-39









MBR0065 Page 1 of 1 9/15/2016 10:45:45AM